# **30" Built-In Custom Panel Single Door Refrigerator**



Benchmark™ Series - Custom Panel B30IR905SP



**B30IR905SP** Custom Panel

The 30" Custom Panel
Single door built-in
refrigerator works
efficiently to keep food
fresh longer, and prevent
the transfer of flavors and
odors.

### **Features & Benefits**

Remotely monitor and control your refrigerator with the Home Connect\* app.

Bright LED lighting illuminates the entire interior.

Optiflex® hinge allows for flush-mount doors, without damaging surrounding cabinetry.

ENERGY STAR® qualified for energy efficiency.

General Properties	
Home Connect® (Wi-Fi Enabled)	Yes
Reversible door hinge	Yes
Water filter	No
Lighting	LED sidewall
Defrost process	Frost-free
Number of shelves	7
Adjustable shelves	3
Shelf material	Glass w/ metal trim
Type of shelves	3 adjustable, 4 full width
Number of Drawers	3
Gallon storage bins	Yes
Humidity control drawer	Yes
Capacity	
Total capacity	16.8 cu. ft.
Technical Details	
Watts	180 W
Current	15 A
Volts	120 V
Frequency	60 Hz
Power cord length	118"
Plug type	3-Prong







Dimensions & Weight	
Appliance dimensions (H x W x D)	84" x 29 3/4" x 24 3/4"
Required cutout size (H x W x D)	84" x 30" x 24 3/4" or 25"
Net weight	261 lbs
Efficiency	
ENERGY STAR® qualified	Yes
Energy consumption	279 kWh
Accessories	
30-Inch Flat Stainless Steel Benchmark™ Series Door Panel	BFL30IR800
Steel Benchmark™ Series	BFL30IR800 B36HNDL800



Accessories: To purchase Bosch accessories, cleaners & parts please visit www.bosch-home.com/us/store or call 1-800-944-2904 (Mon to Fri 5 am to 6 pm PST, Sat 6 am to 3 pm PST).

Notes: All height, width and depth dimensions are shown in inches. BSH reserves the absolute and unrestricted right to change product materials and specifications, at any time, without notice. Consult the product's installation instructions for final dimensional data and other details prior to making cutout.

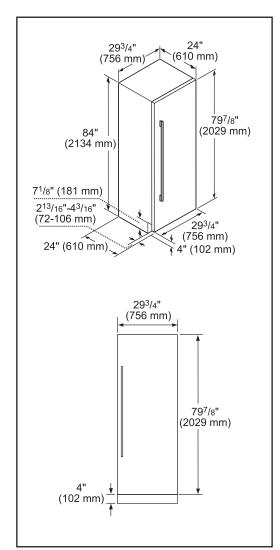
Warranties: Please see Use & Care manual or Bosch website for statement of limited warranty.

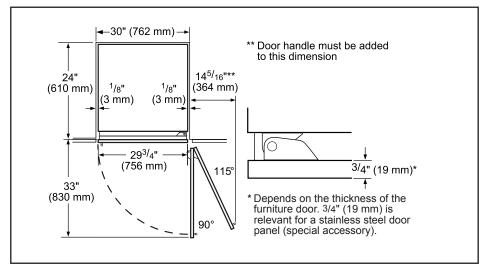
## 30" Built-In Custom Panel Single Door Refrigerator

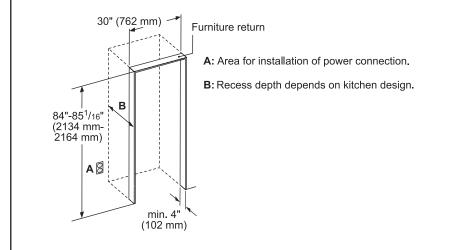


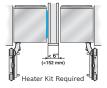
Benchmark™ Series - Custom Panel B30IR905SP

### **Installation Details**









#### **HEATKITB82** Heater Kit

When two appliances are installed side-by-side a sealing kit must be used. For combinations that involve a freezer column, this kit is included. For all other (non-traditional, i.e. two bottom freezers) side-by-side combinations or instances where any appliances are installed less than 6" (152 mm) apart from one another but not connected side-by-side, purchase this kit. This kit is also recommended for use with any installation in areas that are subject to humidity, or located next to an outside wall.

**IMPORTANT:** Handleless Panels should not be installed on units without the soft close capability. If you are uncertain if you have a refrigeration unit with soft close capability please contact our customer team by calling 1-800-944-2904.

Accessories: To purchase Bosch accessories, cleaners & parts please visit www.bosch-home.com/us/store or call 1-800-944-2904 (Mon to Fri 5 am to 6 pm PST, Sat 6 am to 3 pm PST).

Notes: All height, width and depth dimensions are shown in inches. BSH reserves the absolute and unrestricted right to change product materials and specifications, at any time, without notice. Consult the product's installation instructions for final dimensional data and other details prior to making cutout.

Warranties: Please see Use & Care manual or Bosch website for statement of limited warranty.