500 Series - Black Stainless Steel HBL5344UC





HBL5344UCBlack Stainless Steel

Also available in: Stainless Steel HBL5351UC

The Bosch wall oven combines your favorite tools into one appliance. Bake, broil, roast, and even use it as a warming drawer.

Features & Benefits

Bosch black stainless steel is a special material that helps guard against scratches and fingerprints.

An easy to use control panel makes operating the oven easy.

Installs flush for a sleek modern look.

General Properties		
Oven modes	(5) Bake, Broil (Hi & Low), Roast, Warm, Sabbath	
Cleaning type	Self Clean	
Illumination type	Halogen	
Interior lights	1	
Oven Performance		
Bake element (4-pass)	2,400 W	
Broil element (12-pass)	3,800 W	
Technical Details		
Watts at 240 / 208 V	6,300 / 4,800 W	
Circuit breaker	30 A	
Circuit breaker	30 A	
Volts	240 / 208 V	
Volts	240 / 208 V	
Volts Frequency	240 / 208 V 60 Hz	





Dimensions & Weight				
Overall appliance dimensions (HxWxD)	29" x 29 3/4 " x 24 1/2 "			
Required cutout size – Standard (HxWxD)	27"-28 5/8 "* x 28 1/2 " x 23 1/2 "			
Required cutout size – Flush (HxWxD)	29 1/8 " x 30" x 24 1/2 "			
Oven cavity size	4.6 cu. ft.			
Overall oven interior dimensions (HxWxD)	17 13/16 " x 24 1/8 " x 18"			
Usable oven interior dimensions (HxWxD)	12 ⁵ /16" × 23 ¹ /4" × 15 ¹ /4"			
Net weight	145 lbs			
Accessories – Included				
Included	2 Standard Oven Racks			
Accessories – Optional				







30" Flat Rack



00449757 Broiler Pan

Accessories: To purchase Bosch accessories, cleaners & parts please visit www.bosch-home.com/us/store or call 1-800-944-2904 (Mon to Fri 5 am to 6 pm PST, Sat 6 am to 3 pm PST).

Notes: All height, width and depth dimensions are shown in inches. BSH reserves the absolute and unrestricted right to change product materials and specifications, at any time, without notice. Consult the product's installation instructions for final dimensional data and other details prior to making cutout.

Warranties: Please see Use & Care manual or Bosch website for statement of limited warranty.

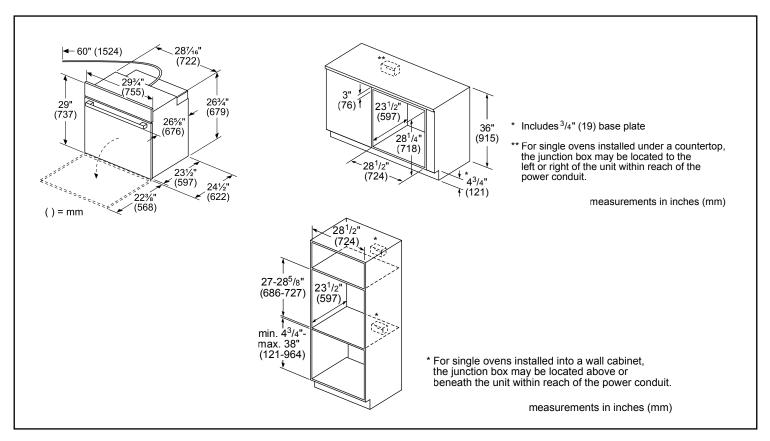
^{*}For under counter installation, standard cut-out height is 28 1/4"

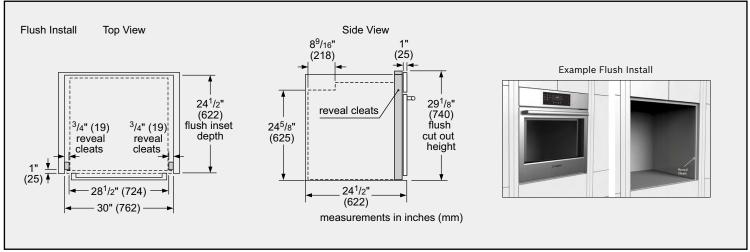
[†]To be fully ADA compliant, these units must be installed according to ADA guidelines. Please check current ADA requirements for guidance on installation.

500 Series - Stainless Steel HBL5344UC



Installation Details





Accessories: To purchase Bosch accessories, cleaners & parts please visit www.bosch-home.com/us/store or call 1-800-944-2904 (Mon to Fri 5 am to 6 pm PST, Sat 6 am to 3 pm PST).

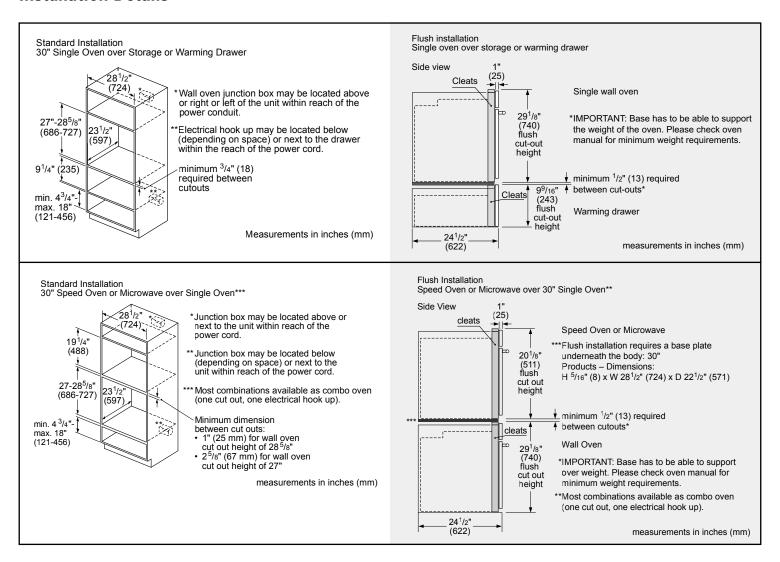
Notes: All height, width and depth dimensions are shown in inches. BSH reserves the absolute and unrestricted right to change product materials and specifications, at any time, without notice. Consult the product's installation instructions for final dimensional data and other details prior to making cutout.

Warranties: Please see Use & Care manual or Bosch website for statement of limited warranty.

500 Series - Stainless Steel HBL5344UC



Installation Details



Accessories: To purchase Bosch accessories, cleaners & parts please visit www.bosch-home.com/us/store or call 1-800-944-2904 (Mon to Fri 5 am to 6 pm PST, Sat 6 am to 3 pm PST).

Notes: All height, width and depth dimensions are shown in inches. BSH reserves the absolute and unrestricted right to change product materials and specifications, at any time, without notice. Consult the product's installation instructions for final dimensional data and other details prior to making cutout.

500 Series - Stainless Steel HBL5344UC



Bosch Side-By-Side Built-In Oven Approved Combination Guide

Single ovens, microwaves, speed ovens, and drawers approved by BSH Home Appliances Corporation to be installed in combination.

IMPORTANT: When installing an oven in combination, a minimum distance between the ovens is required. Refer to the oven installation manual for all other measurements.

Do not install a self-cleaning oven beside another self-cleaning oven.

Appliances that are not listed must be approved under local codes and/or by the local authority having jurisdiction. For the latest updates to the approved combination, refer to the website listed in your appliance's installation instructions.

APPROVED COMBINATIONS				
Conventional Ovens	Built-in Microwaves	Steam Ovens	Speed Ovens	Warming Drawer
HBLxxx1RUC, HBLxxx4RUC, HBLxxx1LUC, HBLxxx4LUC, HBLxxx1UC, HBLxxx3UC, HBLxxx4UC, HBNxxx1UC	HMB50152UC	HSLP451UC	HMC80152UC, HMC80252UC, HMC80242UC, HMCP0252UC	HWD5051UC
Coffee maker with trim kit				
BCM8450UC + HE7CMT3050				

Refer to product installation instructions.

The suitability of the following combination has been evaluated by CSA.

Conventional Ovens	Steam Ovens	Warming Drawer
HBLxxx1RUC, HBLxxx4RUC, HBLxxx1LUC, HBLxxx4LUC, HBLxxx1UC, HBLxxx3UC, HBLxxx4UC, HBNxxx1UC	HSLP451UC	HWD5051UC

Refer to product installation instructions.

Configuration	Left Oven Type	Middle Oven Type	Right Oven Type
Side-by-side 1	Conventional oven	Steam/speed/microwave	Conventional oven
Side-by-side 2	Steam, speed, or microwave	Conventional oven**	Steam, speed, or microwave

^{**} Bottom hinge door models only. Side hinge door not recommended.

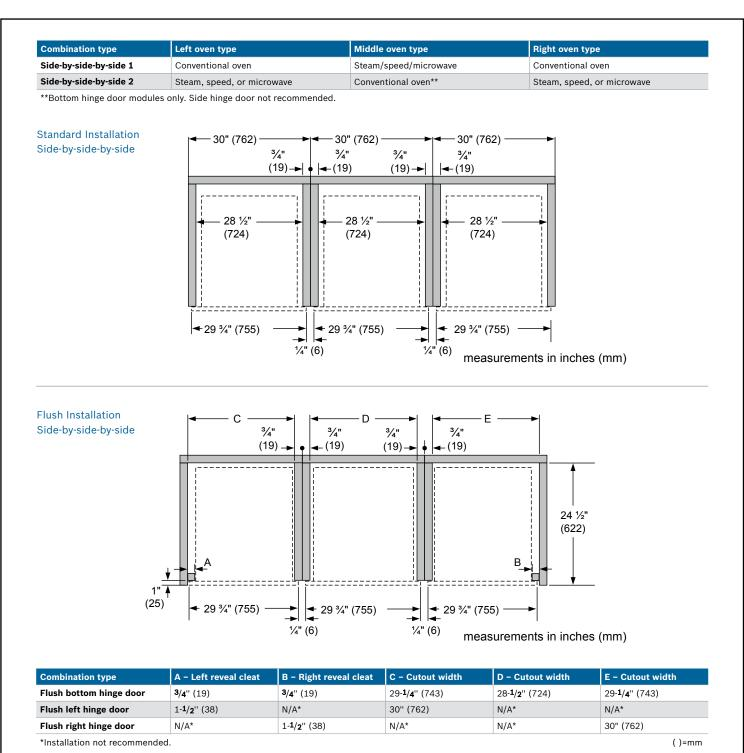
Accessories: To purchase Bosch accessories, cleaners & parts please visit www.bosch-home.com/us/store or call 1-800-944-2904 (Mon to Fri 5 am to 6 pm PST, Sat 6 am to 3 pm PST).

Notes: All height, width and depth dimensions are shown in inches. BSH reserves the absolute and unrestricted right to change product materials and specifications, at any time, without notice. Consult the product's installation instructions for final dimensional data and other details prior to making cutout.

500 Series - Stainless Steel HBL5344UC



Side-by-Side Installation



Accessories: To purchase Bosch accessories, cleaners & parts please visit www.bosch-home.com/us/store or call 1-800-944-2904 (Mon to Fri 5 am to 6 pm PST, Sat 6 am to 3 pm PST).

Notes: All height, width and depth dimensions are shown in inches. BSH reserves the absolute and unrestricted right to change product materials and specifications, at any time, without notice. Consult the product's installation instructions for final dimensional data and other details prior to making cutout.

Warranties: Please see Use & Care manual or Bosch website for statement of limited warranty.