MEDMC301WS 30-INCH DOUBLE COMBINATION BUILT-IN OVEN WITH SPEED OVEN MASTERPIECE® SERIES





FEATURES & BENEFITS

- Specially crafted gray glass on stainless steel for a luxurious look and finish
- Designed for flexibility—standard or flush installation into kitchen cabinets
- Speed oven with microwave capability can broil and convection bake
- Large commercial style rotisserie with 12 pound capacity
- Multi-point Meat Probe to better capture temperature in roast and poultry

ACCESSORIES (INCLUDED)

Upper Cavity: Metal Turntable, Rack, Ceramic Tray; Lower Cavity: 3 Telescopic Racks, Multi-point Meat Probe, Broiler Pan, Rotisserie

WARRANTY

Limited Warranty Parts and Labor

2 Year

GENERAL PROPERTIES

Heating Modes – Upper Cavity

36 CookSmart® Auto Programs (including True Convection, Speed Convection, Broil, Convection Broil, Heating Programs, Keep Warm) and Microwave Programs

Heating Modes - Lower Cavity

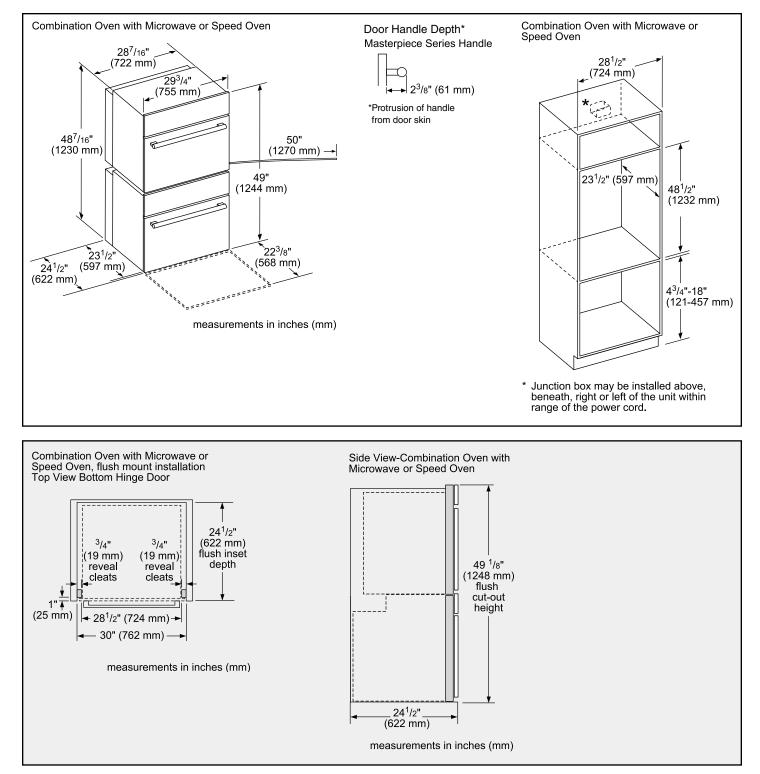
(16) Bake, Broil, Max Broil, Roast, Convection Bake, Convection Broil, Max Convection Broil, Convection Roast, Proof, Warm, Pizza, True Convection, Dehydrate, Speed Convection, Slow Roast, Rotisserie

Sabbath		Yes
Cleaning Type – Lower Cavity		Easy Clean and Self Clean
Telescopic Rack(s)		3
Illumination Type	Upper Cavity Lower Cavity	LED Halogen
Interior Lights	Upper Cavity Lower Cavity	1 2
Home Connect® (Wi-Fi Enabled)		Yes, Lower Oven Only
OVEN PERFORMANC	E	
Microwave Power		1,000 W
Bake / Broil Element	Upper Cavity Lower Cavity	600 W / 1,750 W 2,400 / 1,000 / 3,800 W
Convection Element	Upper Cavity Lower Cavity	1,700 W 2,000 W
TECHNICAL DETAILS		
Watts		10,200 W
Circuit Breaker		50 A
Volts; Frequency		240 / 208 V; 60 Hz
Plug Type		Fixed Connection, No Plug
Conduit		60" 4-Wire
Energy Source		Electric
DIMENSIONS & WEI	GHT	
Overall Appliance Dimensions (HxWxD)		49" x 29 3/4 " x 24 1/2 "
Trim Overlaps (Top – Sides – Bottom)		1 /2" - 9 /16" - 0"
Required Cutout Size (HxWxD) – Standard		48 1/2" x 28 1/2" x 23 1/2"
Required Cutout Size (HxWxD) – Flush		49 1/8 " x 30" x 24 1/2 "
Speed Oven Capacity		1.6 cu. ft.
Oven Capacity		4.5 cu. ft.
Overall Lower Oven Interior Dimensions (HxWxD)		17 3/4 " × 24" × 17 7/8 "
Usable Lower Oven Interior Dimensions (HxWxD)		13 1/2 " × 21 5/8 " × 16 1/4 "
Net Weight		267 lbs

MEDMC301WS 30-INCH DOUBLE COMBINATION BUILT-IN OVEN WITH SPEED OVEN MASTERPIECE® SERIES



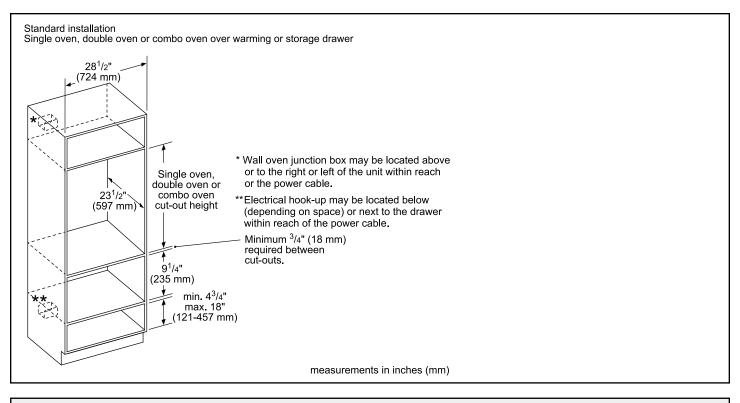
30-INCH DOUBLE COMBINATION OVEN WITH SPEED OVEN



MEDMC301WS 30-INCH DOUBLE COMBINATION BUILT-IN OVEN WITH SPEED OVEN MASTERPIECE® SERIES

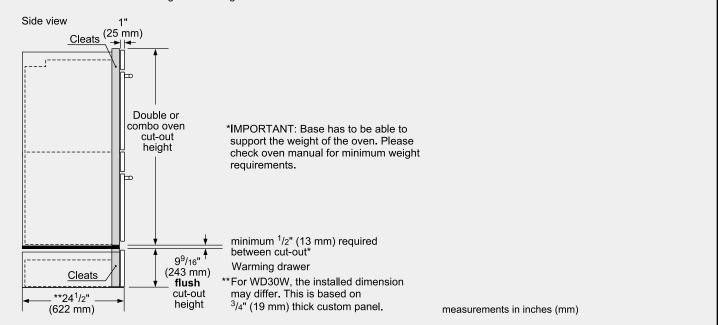


INSTALLATION DETAILS



Flush installation

Double or combo oven over storage or warming drawer



These warranties give you specific legal rights and you may have other rights that vary from state to state. Limited warranty from date of delivery. For complete warranty details, refer to your Use & Care manual, or ask your dealer.

Specifications are for planning purposes only. Refer to installation instructions and consult your countertop supplier prior to making counter opening. Consult with a heating and ventilation engineer for your specific ventilation requirements. For the most detailed information, refer to installation instructions accompanying product or write to Thermador indicating the model number. Specifications are correct at time of printing. Thermador reserves the right to change product specifications or design without notice. Some models are certified for use in Canada.

1 800 735 4328 | USA THERMADOR.COM | CANADA THERMADOR.CA | ©2023 BSH HOME APPLIANCES CORPORATION. ALL RIGHTS RESERVED.