# PO302W 30-INCH DOUBLE BUILT-IN OVEN

**PROFESSIONAL SERIES** 











Home Connect

### **FEATURES & BENEFITS**

- Specially crafted gray glass on stainless steel for a luxurious look and finish
- Designed for flexibility—standard or flush installation into kitchen cabinets
- SoftClose door ensures ultra smooth closing of the oven door
- Full Access® telescopic rack
- Fast 2-hour self clean mode
- Fast preheat (around 7 minutes)

## **ACCESSORIES (INCLUDED)**

Upper Cavity: 1 Telescopic and 2 Standard Oven Racks, Meat Probe, Broil Pan; Lower Cavity: 1 Telescopic and 2 Standard Oven Racks

## **GENERAL PROPERTIES**

Heating Modes – Upper Cavity

(13) Bake, Broil, Roast, Convection Bake, Convection Broil, Convection Roast, Proof, Warm, Pizza, True Convection, Dehydrate, Speed Convection, Slow Roast

Heating Modes – Lower Cavity

(13) Bake, Broil, Roast, Convection Bake, Convection Broil, Convection Roast, Proof, Warm, Pizza, True Convection, Dehydrate, Speed Convection, Slow Roast

Sabbath		Yes
Cleaning Type	Upper Cavity Lower Cavity	Easy Clean, Self Clean Easy Clean, Self Clean
Telescopic Rack(s)		2
Illumination Type	Upper Cavity Lower Cavity	Halogen Halogen
Interior Lights	Upper Cavity Lower Cavity	2 2
Home Connect® (Wi-Fi Enabled)		Yes

OVEN PERFORMANCE		
Bake / Broil Element		2,400 / 3,800 W 2,400 / 3,800 W
Convection Element	Upper Cavity Lower Cavity	

TECHNICAL DETAILS	
Watts	9,200 W
Circuit Breaker	40 A
Volts	240 / 208 V
Frequency	60 Hz
Power Cord Length	60"
Plug Type	Fixed Connection, No Plug
Conduit	60" 4-Wire
Energy Source	Electric

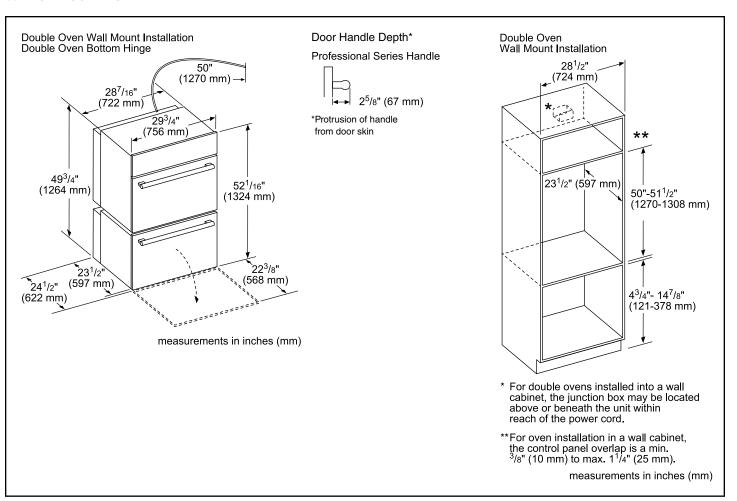
Energy Source	Electric			
DIMENSIONS & WEIGHT				
Overall Appliance Dimensions (HxWxD)	52 1/16" x 29 3/4" x 24 1/2"			
Trim Overlaps (Top – Sides – Bottom)	3/8" to 2" -9/16" - 0"			
Required Cutout Size (HxWxD) – Standard	50"-51 <b>1/2</b> " x 28 <b>1/2</b> " x 23 <b>1/2</b> "			
Required Cutout Size (HxWxD) – Flush	52 <b>3</b> / <b>16</b> " x 30" x 24 <b>1</b> / <b>2</b> "			
Oven Cavity Size Upper Cavity Lower Cavity				
Overall Oven Interior Dimensions (HxWxD)	17 3/4" x 24" x 17 7/8"			
Usable Oven Interior Dimensions (HxWxD)	13 1/2" x 21 5/8" x 16 1/4"			
Net Weight	323 lbs			
WARRANTY				
Limited Warranty Parts and Labor	2 Year			

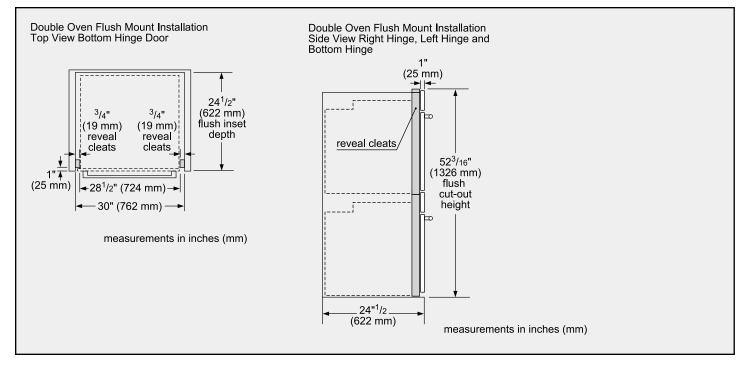
Page 1 of 3 5 / 23

**PROFESSIONAL SERIES** 



### **30-INCH DOUBLE OVEN**





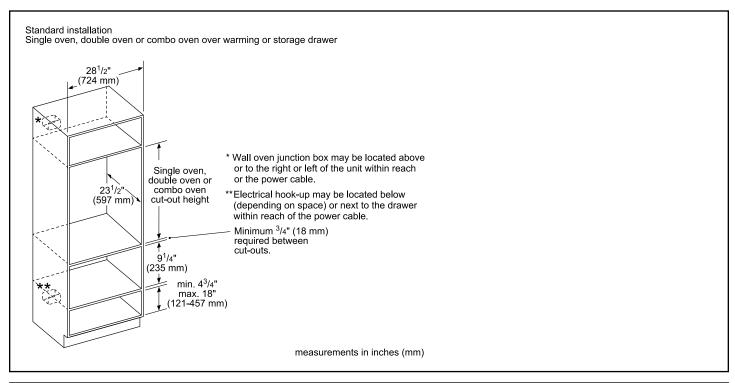
Page 2 of 3 5 / 23

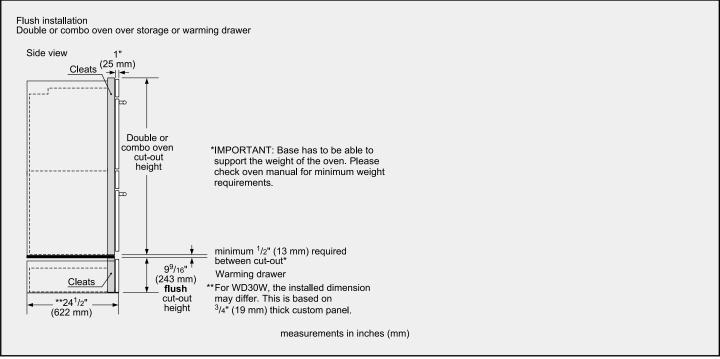
# PO302W 30-INCH DOUBLE BUILT-IN OVEN





### **INSTALLATION DETAILS**





These warranties give you specific legal rights and you may have other rights that vary from state to state. Limited warranty from date of delivery. For complete warranty details, refer to your Use & Care manual, or ask your dealer.

Specifications are for planning purposes only. Refer to installation instructions and consult your countertop supplier prior to making counter opening. Consult with a heating and ventilation engineer for your specific ventilation requirements. For the most detailed information, refer to installation instructions accompanying product or write to Thermador indicating the model number. Specifications are correct at time of printing. Thermador reserves the right to change product specifications or design without notice. Some models are certified for use in Canada. Thermador is not responsible for products that are transported from the U.S. for use in Canada.

1 800 735 4328 | USA THERMADOR.COM | CANADA THERMADOR.CA | ©2023 BSH HOME APPLIANCES CORPORATION. ALL RIGHTS RESERVED.

Page 3 of 3 5 / 23