POD301RW 30-INCH SINGLE BUILT-IN OVEN PROFESSIONAL SERIES, RIGHT SIDE OPENING DOOR





ALSO AVAILABLE:

POD301LW – Left Side Opening Door

FEATURES & BENEFITS

- Specially crafted gray glass on stainless steel for a luxurious look and finish
- Designed for flexibility—standard or flush installation into kitchen cabinets
- Ergonomically designed side opening door for better access to oven cavity
- Commercial style rotisserie with 12 pound capacity
- Multi-point Meat Probe to better capture temperature in roast and poultry
- Fast 2-hour self clean mode



GENERAL PROPERTIES

Heating Modes

(16) Bake, Broil, Max Broil, Roast, Convection Bake, Convection Broil, Max Convection Broil, Convection Roast, Proof, Warm, Pizza, True Convection, Dehydrate, Speed Convection, Slow Roast, Rotisserie

Denyurate, speed Convection, slow Roast,	Koussene		
Sabbath	Yes		
Cleaning Type	Self Clean / Easy Clean		
Telescopic Rack(s)	3		
Illumination Type	Halogen		
Interior Lights	2		
Home Connect® (Wi-Fi Enabled)	Yes		
OVEN PERFORMANCE			
Bake Element	2,400 W		
Broil Element	3,800 W / 1,000 W		
Convection Element	2,000 W		
TECHNICAL DETAILS			
Watts	6,400 W		
Circuit Breaker	30 A		
Volts	240 / 208 V		
Frequency	60 Hz		
Plug Туре	Fixed Connection, No Plug		
Conduit	60" 4-Wire		
Energy Source	Electric		
DIMENSIONS & WEIGHT			
Overall Appliance Dimensions (HxWxD)	29" x 29 3/4 " x 24 1/2 "		
Trim Overlaps (Top – Sides – Bottom)	3/8 " to 2" - 9/16 " - 0"		
Required Cutout Size (HxWxD) – Standard	27"-28 5/8 " x 28 1/2 " x 23 1/2 "		
Required Cutout Size (HxWxD) – Flush	29 1/8" x 30 3/4" x 24 1/2"		
Oven Cavity Size	4.5 cu. ft.		
Overall Oven Interior Dimensions (HxWxD)	7 3/4 " × 24" × 17 7/8 "		
Usable Oven Interior Dimensions (HxWxD)	13 1/2 " x 21 5/8 " x 16 1/4 "		
Net Weight	174 lbs		
ACCESSORIES (INCLUDED)			
3 Telescopic Racks, Multi-point Meat Probe	, Max Broil Pan, Rotisserie		
WARRANTY			

2 Year

Limited Warranty Parts and Labor

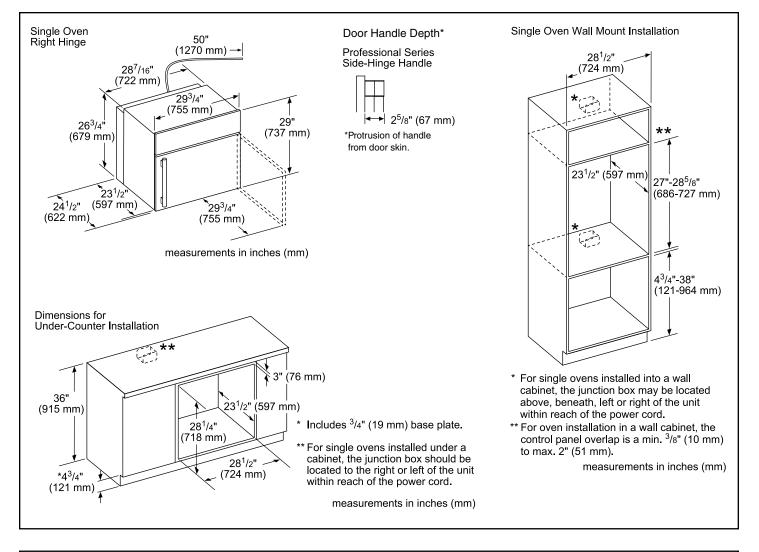
†To be fully ADA compliant, these units must be installed according to ADA guidelines. Please check current ADA requirements for guidance on installation.

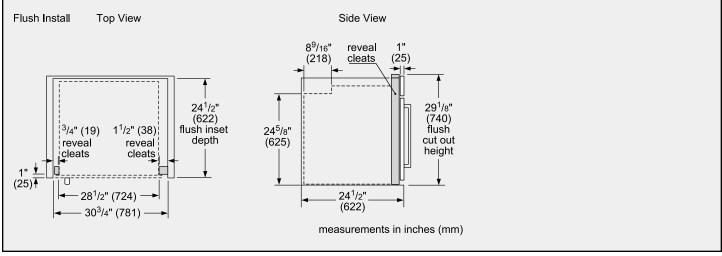
POD301RW 30-INCH SINGLE BUILT-IN OVEN



PROFESSIONAL SERIES, RIGHT SIDE OPENING DOOR

INSTALLATION DETAILS



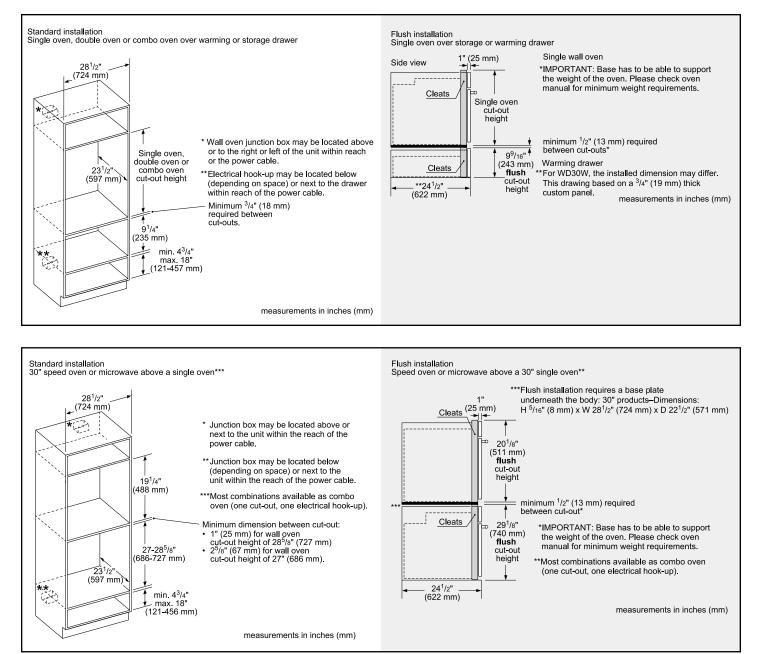


POD301RW 30-INCH SINGLE BUILT-IN OVEN



PROFESSIONAL SERIES, RIGHT SIDE OPENING DOOR

INSTALLATION DETAILS

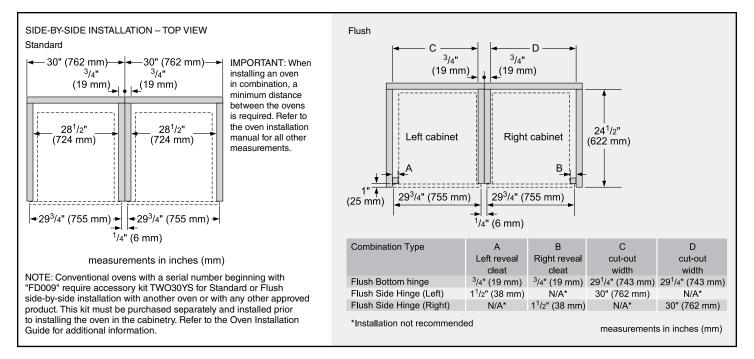


POD301RW 30-INCH SINGLE BUILT-IN OVEN



PROFESSIONAL SERIES, RIGHT SIDE OPENING DOOR

INSTALLATION DETAILS



THERMADOR SIDE-BY-SIDE BUILT-IN OVEN COMBINATION GUIDE

The following **OVENS** are approved to be installed side-by-side in combination and the installation has been certified by CSA. This guide is only effective with the use of the Thermador built-in oven side-by-side accessory kit TWO30YS. The built-in oven side-by-side accessory kit is required for approved installation.

The following **OVENS** and **DRAWERS** are approved by BSH Home Appliances Corporation to be installed in combination. These products, identified in the table below, may be installed in combination with other cooking units. The suitability of the combination has not been evaluated by CSA.

BUILT-IN OVENS		BUILT-IN OVENS				
Conventional Ovens*	Steam Ovens	Conventional Ovens*	Steam Ovens	Microwave Ovens	Speed Oven	
ME301WS	MEDS301WS	ME301WS	MEDS301WS	MB30WS	MC30WS	
MED301WS	PODS301WS	MED301WS	PODS301WS	MB30WP	MC30WP	
MED301LWS	MEDS301WS w/ SDS30WC			MB30WS	MC30WS	
MED301RWS	PODS301WS w/ SDS30WC	MED301LWS	MEDS301WS w/ SDS30WC	w/ SD30WC	w/ SD30WC	
PO301W		MED301RWS	PODS301WS	MB30WP	MC30WP	
POD301W			w/ SDS30WC	w/ SD30WC	w/ SD30WC	
POD301LW		PO301W		MB30WS w/ WD30WC	MC30WS w/ WD30WC	
POD301RW		POD301W		MB30WP	MC30WP	
(1)				w/WD30WC	w/WD30WC	
		POD301LW				
		POD301RW				

product. All parts in the kit may not be required. Refer to the Oven Installation Guide for additional information.

These warranties give you specific legal rights and you may have other rights that vary from state to state. Limited warranty from date of delivery. For complete warranty details, refer to your Use & Care manual, or ask your dealer.

Specifications are for planning purposes only. Refer to installation instructions and consult your countertop supplier prior to making counter opening. Consult with a heating and ventilation engineer for your specific ventilation requirements. For the most detailed information, refer to installation instructions accompanying product or write to Thermador indicating the model number. Specifications are correct at time of printing. Thermador reserves the right to change product specifications or design without notice. Some models are certified for use in Canada Thermador is not responsible for products that are transported from the U.S. for use in Canada

1 800 735 4328 | USA THERMADOR.COM | CANADA THERMADOR.CA | ©2023 BSH HOME APPLIANCES CORPORATION. ALL RIGHTS RESERVED.