# SGSP365TS 36-INCH GAS COOKTOP

MASTERPIECE® PEDESTAL STAR® BURNER SERIES









### **FEATURES & BENEFITS**

- ★ Patented Star® Burner's unique five-point design offers more ports and more flame distribution that a round burner
- QuickClean Base® with a teardrop emboss reduces food buildup near the base and contains liquid spills for quick cleaning
  - Raised pedestal burner allows a hand or sponge to fit easily under each burner to wipe the surface clean
  - Powerful 18,000 BTU center burner for rapid boiling and high heat searing
  - Continuous grates allow pots and pans to move effortlessly across the cooktop

## **ACCESSORIES (OPTIONAL)**



SWOKRINGW Wok Ring



SGRIDDLEW Griddle



SKNOBLUW Metallic Blue Knob Kit



SNPKITPEDW LP Conversion Kit

GENERAL PROPERTIES	
Controls	Metal Knobs
Sealed Burners	Yes
Grate Material	Cast Iron
BURNER PERFORMANCE	
Total BTU Load (NG / LP)	60,200 / 45,200 BTU
Power of Front Left Burner (NG / LP)	9,100 / 6,000 BTU
Power of Back Left Burner (NG / LP)	12,000 / 9,100 BTU
Power of Center Burner (NG / LP)	18,000 / 15,000 BTU
Power of Back Right Burner (NG / LP)	9,100 / 6,000 BTU
Power of Front Right Burner (NG / LP)	12,000 / 9,100 BTU
TECHNICAL DETAILS	
Watts (W)	1,800 W
Circuit Breaker (A)	15 A
Volts (V)	120 V
Frequency (Hz)	60 Hz
Plug Type	3 Prong
Power Cord Length (in)	60"
Energy Source	Gas
Convertible To LP (Kit Required)	Yes
DIMENSIONS & WEIGHT	
Overall Appliance Dimensions (HxWxD) (in)	5 <b>3/8</b> " x 37" x 21 <b>1/4</b> "
Required Cutout Size (HxWxD) (in)	3 13/16" x 34 15/16" x 19 1/8"
Minimum Distance From Counter Front (in)	1 1/2"
Minimum Distance From Rear Wall (in)	3"
Net Weight (lbs)	39 lbs
WARRANTY	
Limited Warranty, Entire Appliance, Parts and Labor	2 Year

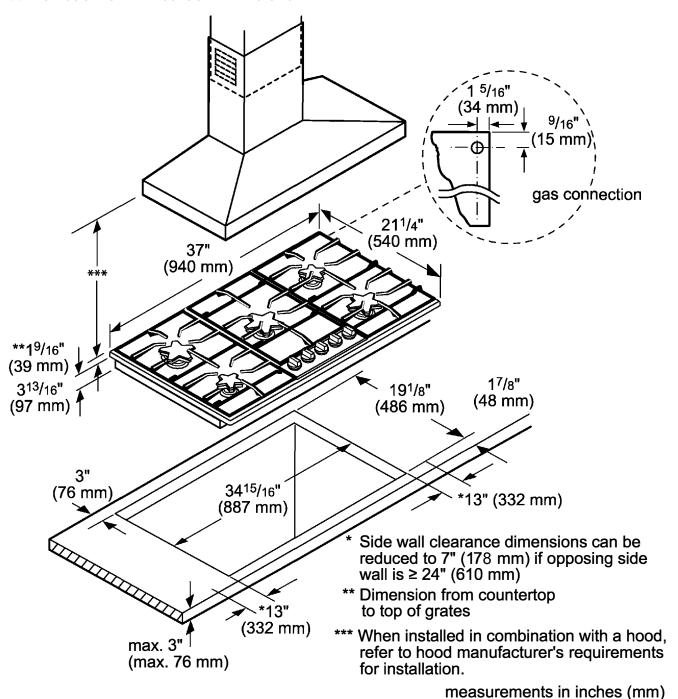
†To be fully ADA compliant, these units must be installed according to ADA guidelines. Please check current ADA requirements for guidance on installation.



Page 1 of 3 3 / 23



#### **36-INCH COOKTOP AND CUTOUT DIMENSIONS**

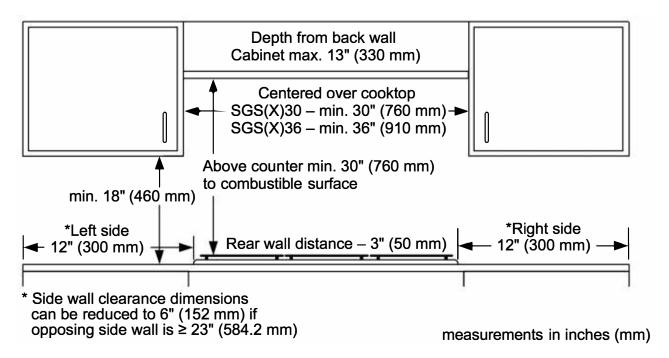


Page 2 of 3 3 / 23

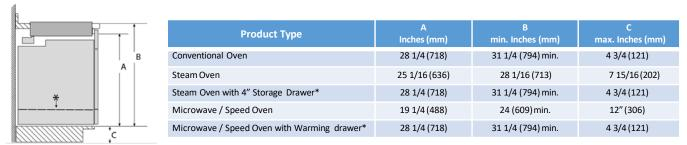
MASTERPIECE® PEDESTAL STAR® BURNER SERIES



#### **CABINET REQUIREMENTS**



### INSTALLATION ABOVE A THERMADOR WALL OVEN



When installing an oven or oven with a drawer in combination with a cooktop, a minimum distance between the cabinet floor and countertop (B) is required. Reference the table for dimensions. Refer to the oven installation guide for all other measurements.

Page 3 of 3 3 / 23

These warranties give you specific legal rights and you may have other rights that vary from state to state. Limited warranty from date of delivery. For complete warranty details, refer to your Use & Care manual, or ask your dealer.

Specifications are for planning purposes only. Refer to installation instructions and consult your countertop supplier prior to making counter opening. Consult with a heating and ventilation engineer for your specific ventilation requirements. For the most detailed information, refer to installation instructions accompanying product or write to Thermador indicating the model number. Specifications are correct at time of printing. Thermador reserves the right to change product specifications or design without notice. Some models are certified for use in Canada. Thermador is not responsible for products that are transported from the U.S. for use in Canada.

<sup>18007354328 |</sup> USA THERMADOR.COM | CANADA THERMADOR.CA | ©2023BSH HOME APPLIANCES CORPORATION. ALL RIGHTS RESERVED.